

Report on the Implementation of Open Government Legislation and Policies during 2020

Contents	Page
Introduction	3
Summary	4
Volume of Freedom of Information Requests	5
Category of Requestor	9
Timeliness of Responses	10
Outcomes of Completed Requests	11
Use of Exemptions and Exceptions	13
Internal Reviews	15
Timeliness of Internal Reviews	17
Appeals to the Information Commissioner	17
Appeals to the First-tier Tribunal (Information Rights)	17
Annex A: Use of Exemptions and Exceptions during 2020	18

Introduction:

This is the fifteenth report the Welsh Government has published on the implementation of open government legislation and policies. This is a retrospective report which describes our experiences during 2020.

The statistics in this report relate to the handling of requests for recorded information under the Freedom of Information Act 2000 (FOIA), the Environmental Information Regulations 2004 (EIRs) and the Data Protection Act 2018 (DPA2018) / UK General Data Protection Regulation (UK GDPR). The statistics cover only requests logged by the Welsh Government's Information Rights Unit and exclude "routine" requests and information given out during the normal course of business. As a result, the data is only an indication of the Welsh Government's experiences and performance.

Unless otherwise indicated the data presented in the tables and graphs throughout this report was obtained from the Welsh Government's Request for Information (RFI) Tracking System on 14 July 2021. Please note that percentages are rounded to 1 decimal place in areas which may lead to apparent slight discrepancies between the sum of the constituent items and the total.

This report does not cover requests received by other public authorities in Wales.

Summary:

In 2020:

- The Welsh Government received 984 requests for recorded information.
- The total number of requests received increased by 34.1% (from 734 in 2019). This
 is more in keeping with the 934 requests received in 2018.
- Of the 984 requests the Welsh Government completed¹ 978 (99.4%) at the time this report was generated.
- Of the 978 completed requests, 774 (79.1%) were completed within 20 working days and 780 (79.8%) were completed within the statutory deadline².
- Of the 978 completed requests some or all of the information was provided in response to 622 (63.6%).
- The most commonly applied exemptions / exceptions were: FOIA section 40: personal information (26.9%), FOIA section 21: information accessible to applicant by other means (14.5%), and FOIA section 22: information intended for future publication (10.8%).
- The Welsh Government received a total of 48 complaints (4.9% of requests received) relating to its handling of requests for information.
- Of the 48 internal reviews, the complaint was upheld in 3 cases, partly upheld in 4 cases, the original decision was upheld in 40 cases. 1 complaint is still under review.
- The Information Commissioner's Office investigated 8 complaints³ (0.8% of requests) and issued a Decision Notice in relation to 4 of them.
- No ICO Decision Notices were appealed to the First-tier Tribunal.

¹ A completed request is a request for recorded information that has been answered by the Welsh Government.

² The statutory deadline includes requests answered either within 20 working days or within a permitted extended deadline.

³ A complaint to the ICO is defined as a formal investigation which has resulted in the ICO issuing a Decision Notice or is otherwise resolved by the ICO.

Volume of Freedom of Information Requests:

The Welsh Government received 984 requests for recorded information in 2020. Since the commencement of the FOIA on 1 January 2005 the number of requests received each year has fluctuated. There was a 34.1% increase in the number of requests received in 2020 when compared to 2019, though this figure is more in line with the 934 requests received in 2018.

Table 1 and Figure 1 below detail the annual total number of requests for recorded information received by the Welsh Government since 2005.

Table 2 and Figure 2 compare the number of requests received on a month by month basis in 2019 and 2020.

Table 1: Total number of requests for recorded information received 2005-2020

Year	Total number of	Year on year
	requests received	difference (%)
		, , , , , , , , , , , , , , , , , , ,
2005	898	-
2006	677	-24.6%
2007	574	-15.2%
2008	638	11.1%
2009	860	34.8%
2010	813	-5.5%
2011	853	4.9%
2012	992	16.3%
2013	1,102	11.1%
2014	914	-17.1%
2015	899	-1.6%
2016	885	-1.6%
2017	787	-11.1%
2018	934	18.7%
2019	734	-21.4%
2020	984	34.1%

Figure 1: Total number of requests for recorded information received 2005-2020

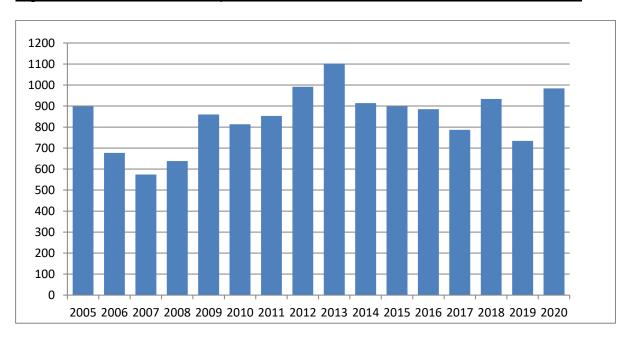
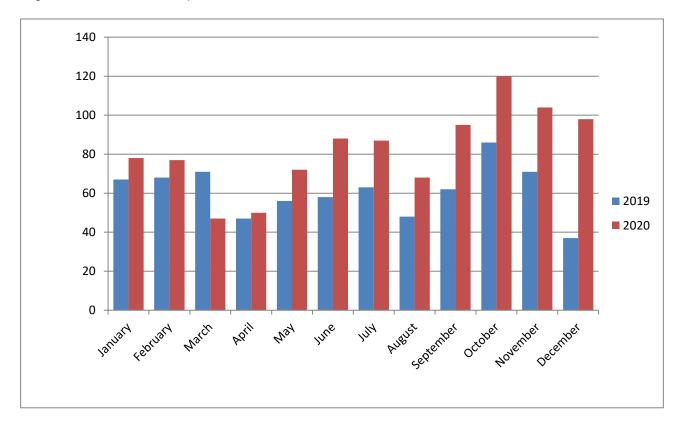


Table 2: Number of requests for recorded information received each month: 2019 & 2020

Month	2019	% of Total	2020	% of Total
January	67	9.1%	78	7.9%
February	68	9.3%	77	7.8%
March	71	9.7%	47	4.8%
April	47	6.4%	50	5.1%
May	56	7.6%	72	7.3%
June	58	7.9%	88	8.9%
July	63	8.6%	87	8.8%
August	48	6.5%	68	6.9%
September	62	8.4%	95	9.7%
October	86	11.7%	120	12.2%
November	71	9.7%	104	10.6%
December	37	5.0%	98	10.0%
Total	734	100%	984	100%

Figure 2: Number of requests for recorded information received each month: 2019 & 2020

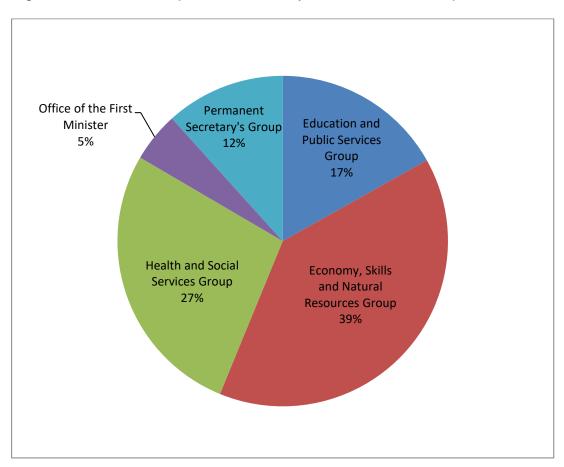


A breakdown by portfolio of the number of requests for recorded information received by the Welsh Government in 2020 is provided within Table 3.

Table 3: Number of requests received by Welsh Government portfolio areas during 2020

	2020 Number of	% of
Director General Area / Group	Requests	Requests
Education and Public Services Group Economy, Skills and Natural Resources Group Health and Social Services Group Office of the First Minister Permanent Secretary's Group	166 387 268 48 115	16.9% 39.3% 27.2% 4.9% 11.7%
Total	984	100%

Figure 3: Number of requests received by Welsh Government portfolio areas during 2020



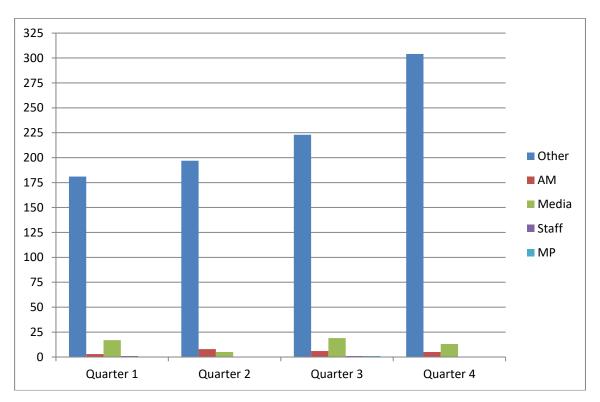
Category of Requestor:

Over the year, requests from Members of the Senedd, the media, staff and Members of Parliament (MPs) accounted for 79 (8.0%) of the 984 requests received. The remaining 905 requests (which amount to 92.0% of all requests) were recorded under the 'Other' category.

Table 4: Requests received from each type of requester during each quarter of 2020

	Other	MS	Media	Staff	MP
Quarter 1	181	3	17	1	0
Quarter 2	197	8	5	0	0
Quarter 3	223	6	19	1	1
Quarter 4	304	5	13	0	0
2020 Total	905	22	54	2	1

Figure 4: Requests received from each type of requester during each quarter of 2020



Timeliness of Responses:

The FOIA and EIRs both require public bodies to normally respond to written requests for information within 20 working days of receipt, with limited exceptions. The FOIA allows for a reasonable extension to the 20 working day deadline when considering a public interest tested exemption and the EIRs allow for an extension of a maximum of a further 20 working days if the request is complex and voluminous.

Of the 984 requests, 978 were complete (99.4%) at the time the report was compiled. Of the 978 completed requests, 774 (79.1%) were completed within 20 working days and 780 (79.8%) were completed within the statutory deadline⁴.

Table 5 below details the percentage of requests completed within statutory deadline by the Welsh Government since 2005⁵.

Table 5: Percentage of requests completed within statutory deadline 2005-2020

Year	% completed within
	statutory deadline
2005	63.3%
2006	64.2%
2007	81.0%
2008	86.2%
2009	82.1%
2010	74.6%
2011	83.0%
2012	89.0%
2013	90.1%
2014	91.0%
2015	86.6%
2016	84.7%
2017	83.5%
2018	89.7%
2019	89.2%
2020	79.8%

_

⁴ The statutory deadline includes requests answered either within 20 working days or within a permitted extended deadline.

⁵ The figures for 2005-2008 differ slightly to those published in earlier reports due to open requests subsequently being completed after publication.

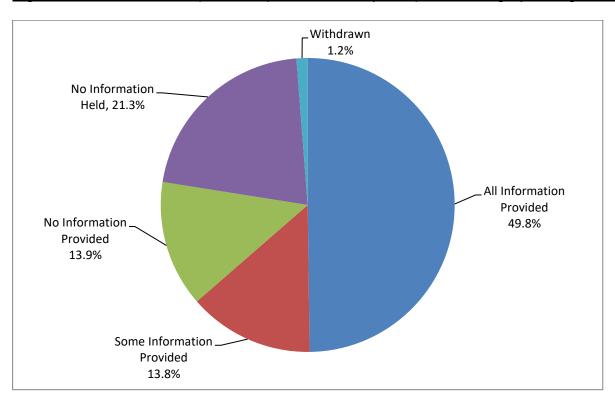
Outcome of Completed Requests:

The number of completed requests received by the Welsh Government during 2019 and 2020 is shown by completion category in Tables 6a and 6b, and Figures 5a and 5b.

<u>Table 6a: Number of completed requests shown by completion category during 2019 and 2020</u>

Completed Category	2019	% of Total	2020	% of Total
All Information Provided	363	49.5%	487	49.8%
Some Information Provided	114	15.5%	135	13.8%
No Information Provided ⁶	105	14.3%	136	13.9%
No Information Held	142	19.3%	208	21.3%
Withdrawn	10	1.4%	12	1.2%
Total	734	100%	978	100%

Figure 5a: Number of completed requests shown by completion category during 2020

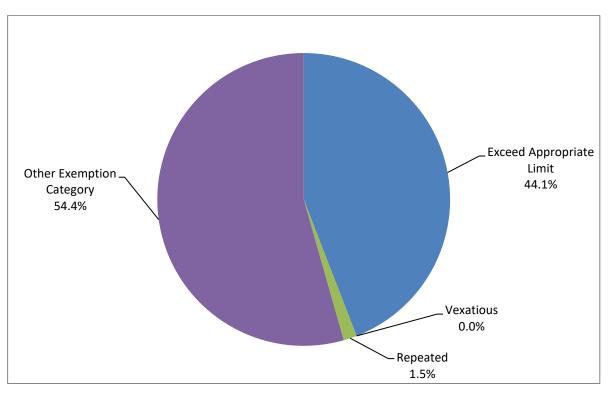


⁶ The 'No Information Provided' category includes information withheld in full using one or more exemptions, and those rejected for exceeding the appropriate limit, and being vexatious or repeated requests.

Table 6b: Number of 'No Information Provided' requests broken down by exemption category during 2019 and 2020

another exemption category ⁷	12	00.070	74	J4.470
S14 Repeated Information falls into	1 72	1.0% 68.6%	2 74	1.5% 54.4%
Limit S14 Vexatious	1	1.0%	0	0.0%
S12 Exceeded Appropriate	31	29.5%	60	44.1%
No Information Provided Completed Category	2019	% of Total	2020	% of Total

Figure 5b: Number of 'No Information Provided' requests broken down by exemption category during 2020



s14 'vexatious or repeated'.

⁷ This includes requests where the information was withheld in full using one or more exemptions/ exceptions listed in the FOIA, EIRs 2004 or DPA other than s12 'cost of compliance exceeds the appropriate limit' and

Use of Exemptions and Exceptions:

Under the FOIA, a public authority can only refuse to provide requested information that it holds if the:

- request is considered to be vexatious or repeated;
- cost of compliance would exceed the 'appropriate limit' (£600);
- fee is not paid;
- information falls into one or more of the categories of exemptions/exceptions listed in the FOIA, EIRs 2004 or DPA2018.

Table 7 and Figure 6 details the exemptions and exceptions applied at least ten times by the Welsh Government during 2020. A full list of the exemptions and exceptions can be viewed at Annex A (the figures in Table 7 do not show the number of requests that have had an exemption and/or exception applied to it because it is possible for more than one exemption and/or exception to be applied in relation to individual requests).

Where the Welsh Government has used exemptions and/or exceptions available to withhold information, full explanations have been provided and published in the Disclosure Log which can be viewed on the Welsh Government internet site: https://gov.wales/freedom-of-information-responses

The exemptions most commonly applied were to protect personal information (section 40 FOIA), where the information was accessible to the applicant by other means (section 21 FOIA) and where the information was intended for future publication (section 22 FOIA).

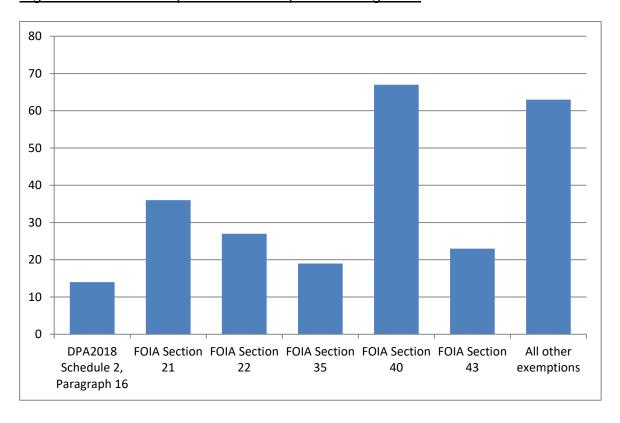
Table 7: Use of exemptions and exceptions during 2020

Total	249	100%
All other exemptions	63	25.3%
FOIA Section 43	23	9.2%
FOIA Section 40	67	26.9%
FOIA Section 35	19	7.6%
FOIA Section 22	27	10.8%
FOIA Section 21	36	14.5%
DPA2018 Schedule 2 Paragraph 16	14	5.6%
Act-Exemption ⁸		% of Total

⁻

⁸ A description of the matter to which each exemption relates is provided on the Information Commissioner's website at: https://ico.org.uk/for-organisations/guidance-index/freedom-of-information-and-environmental-information-regulations/

Figure 6: Use of exemptions and exceptions during 2020



Internal Reviews:

Requestors can ask the Welsh Government to undertake an internal review if: i) they do not agree with the decision to withhold some or all of the requested information; ii) the request was not dealt with within 20 working days; or iii) they feel that a fee was wrongly charged.

The Welsh Government received 48 complaints in 2020 which equates to 4.9% of requests. This was a decrease compared with 2019 of 7.7%.

Table 8: Number of Complaints (2005-2020)

Year	Total number of
	complaints
2005	14
2006	27
2007	22
2008	21
2009	16
2010	33
2011	33
2012	45
2013	51
2014	41
2015	40
2016	59
2017	56
2018	81
2019	52
2020	48

Source: Records held centrally by Information Rights Unit, Welsh Government

Figure 7: Number of Complaints (2005-2020)

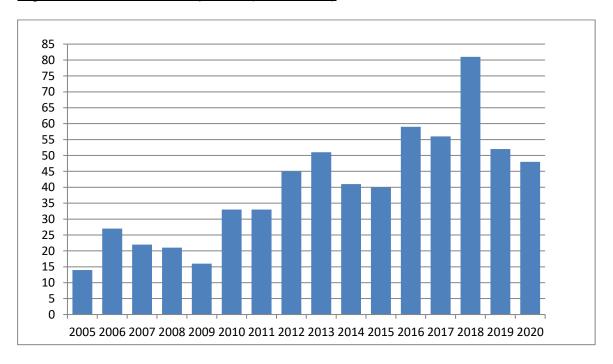


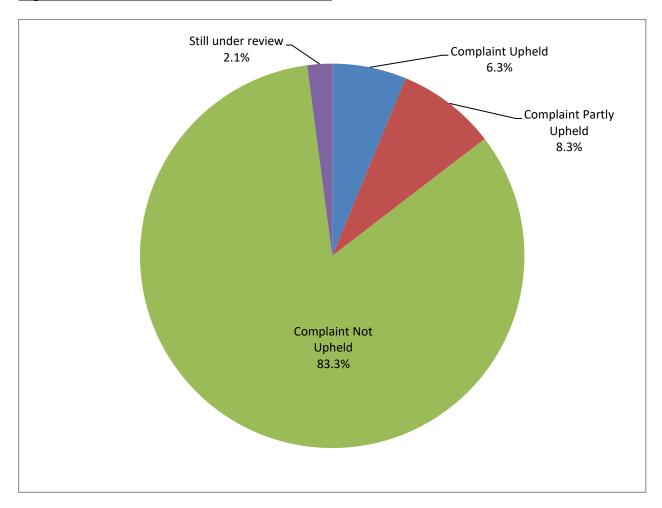
Table 9: Internal review outcomes for 2020

	Number	% of Total
Complaint upheld Complaint partly upheld	3 4	6.3% 8.3%
Original decision upheld Still under review	40 1	83.3% 2.1%
Total	48	100%

Source: Records held centrally by Information Rights Unit, Welsh Government

Of the 48 internal reviews, the complaint was upheld in 3 cases, partly upheld in 4 cases and the original decision was upheld in 40 cases. 1 complaint is still under review.

Figure 8: Internal review outcomes for 2020



Timeliness of Internal Reviews:

There is no statutory deadline for completing an internal review. However, the Information Commissioner has issued guidance which states that an internal review should be completed within 20 working days and that in exceptional cases the deadline for completing can be extended to 40 working days.

Of the 47 completed internal reviews 39 (83.0%) were completed within 20 working days, 6 (12.8%) were completed within 21 to 40 working days and 2 (4.3%) took longer than 40 working days.

Appeals to the Information Commissioner:

If a requestor is not satisfied with the Welsh Government's response, then they can complain to the Information Commissioner's Office (ICO), which is the independent regulator of public authorities in relation to the handling of information requests. Upon receipt of a complaint, the ICO will decide whether to investigate and may subsequently issue a Decision Notice. A Decision Notice is the ICO's final view on whether or not the public authority has complied with the FOIA or EIRs, and what remedial action (if any) needs to be taken. Not all investigations will result in a Decision Notice. Some investigations are resolved informally.

In 2020 the ICO investigated 8 complaints⁹ (0.8% of requests). Of the 8 completed investigations 4 decision notices were issued. 2 of the Decision Notices required further action by the Welsh Government.

Appeals to the First-tier Tribunal (Information Rights):

The First-tier Tribunal (Information Rights) hears appeals against Decision Notices issued by the ICO. In 2020, no ICO Decision Notices were appealed to the First-tier Tribunal.

⁹ A complaint to the ICO is defined as a formal investigation which has resulted in the ICO issuing a Decision Notice or is otherwise resolved by the ICO.

Annex A: Use of exemptions and exceptions during 2020

As outlined in the report the figures below do not show the number of requests that have had an exemption and/or exception applied because it is possible for more than one exemption and/or exception to be applied in relation to individual requests.

Act - Exemption	2020	% of Total
DPA2018 Schedule 2 Paragraph 16 – Protection of the rights of others	14	5.6%
DPA2018 Schedule 2 Paragraph 19 – Legal professional privilege	3	1.2%
DPA2018 Schedule 3 Paragraph 11 – Serious harm	1	0.4%
DPA2018 Schedule 3 Paragraph 21 – Child abuse data	1	0.4%
EIRs 12(4)(b) – Request is manifestly unreasonable	1	0.4%
EIRs 12(4)(d) – Material still in the course of completion	3	1.2%
EIRs Reg 12(4)(e) – Internal communications	4	1.6%
EIRs Reg 12(5)(b) – Course of justice, fair trial, criminal or disciplinary inquiry	1	0.4%
EIRs Reg 12(5)(e) – Confidentiality of commercial or industrial information where confidentiality is provided by law to protect a legitimate commercial interest	3	1.2%
EIRs Reg 12(5)(f) – Interests of the person who provided information to the public authority	1	0.4%
EIRs Reg 13 – Personal data of third parties	8	3.2%
FOIA Section 21 – Information accessible to the applicant by other means	36	14.5%
FOIA Section 22 – Information intended for future publication	27	10.8%
FOIA Section 28 – Relations within the United Kingdom	6	2.4%
FOIA Section 29 – The economy	2	0.8%
FOIA Section 31 – Law enforcement	7	2.8%
FOIA Section 32 – Court records, etc.	2	0.8%
FOIA Section 35 – Formation of government policy	19	7.6%
FOIA Section 36 – Effective conduct of public affairs	5	2.0%
FOIA Section 38 – Health and safety	8	3.2%
FOIA Section 40 – Personal Information	67	26.9%
FOIA Section 41 – Information provided in confidence	1	0.4%
FOIA Section 42 – Legal professional privilege	4	1.6%
FOIA Section 43 – Commercial interests	23	9.2%
UK GDPR Article 12(5)(b) – Manifestly unfounded or excessive	2	0.8%
Total	249	100%