

**PUBLICATION, DOCUMENT** 

# Young people not in education, employment or training (NEET): October 2023 to September 2024

Data for young people by age, gender, region and disability for October 2023 to September 2024.

First published: 30 January 2025

Last updated: 30 January 2025

## **Contents**

**Background** (https://www.gov.wales#163563)

**Main points** (https://www.gov.wales#163565)

Proportion of young people not in education, employment or training (https://www.gov.wales#163567)

Proportion of young people not in education, employment or training, by characteristic (https://www.gov.wales#163569)

**Definitions** (https://www.gov.wales#163571)

**Quality information** (https://www.gov.wales#163573)

We want your feedback (https://www.gov.wales#163577)

Contact details (https://www.gov.wales#163575)

# **Background**

This release summarises the Annual Population Survey (APS) statistics on young people not in education, employment or training (NEET) in Wales. The definitive source for NEET information is the annual statistical first release (SFR), Participation of young people in education and the labour market (https://www.gov.wales/participation-young-people-education-and-labour-market), which uses a range of data sources to estimate participation. The latest SFR release provides final estimates for 2021 and provisional estimates for 2022 (https://www.gov.wales/participation-young-people-education-and-labour-market-2021-and-2022-provisional).

In this latest quarterly update, we have focused on the APS estimates of young people who are NEET and additional breakdowns by characteristics.

It should be noted that each of these sources are estimates. Our guide to understanding the different sources of statistics on young people not in education, employment or training (NEET) in Wales (https://www.gov.wales/understanding-different-sources-statistics-young-people-not-education-employment-or-training-neet) provides further information.

APS estimates have become increasingly volatile in recent years and are less statistically robust than the SFR estimates with increasing divergence between the two data sources as indicated in the SFR release. However, the APS allows us to provide more detailed and timely statistics on young people (those aged 16 to 24) who are NEET in Wales which are outlined in this release.

These estimates were previously classed as accredited official statistics. The Annual Population Survey (APS) has seen a fall in sample sizes over recent years, given this and the fact that the survey has not been reweighted to latest population estimates, the Office for Statistics Regulation has agreed that this accreditation should be temporarily suspended and that the estimates should be

re-designated as official statistics (UK Statistics Authority) (https://osr.statisticsauthority.gov.uk/policies/official-statistics-policies/official-statistics-policy/).

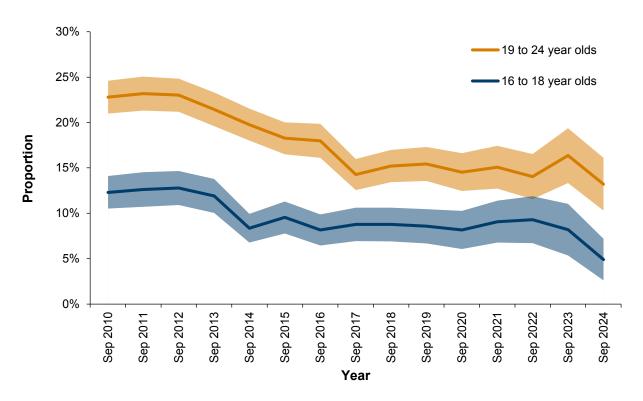
It is still appropriate to use these statistics, however please note the increased uncertainty around estimates derived from the APS. Users should consider trends presented in this release alongside trends published in **the annual statistical first release (SFR) - Participation of young people in education and the labour market** (https://www.gov.wales/participation-young-people-education-and-labour-market), the definitive source for NEET information for Wales.

# Main points

- The NEET rate for people aged 16 to 18 in Wales was 4.9% in the year ending September 2024.
- The NEET rate for people aged 19 to 24 in Wales was 13.2% in the year ending September 2024.
- The NEET rate for people aged 16 to 24 in Wales was 10.7% in the year ending September 2024.
- Of those aged 16 to 24, Individuals aged 24 had the highest NEET rate in the year ending September 2024 at 18.8%. The lowest rate was for individuals aged 16 at 3.7%.
- Mid and South West Wales had the highest NEET rate of the Welsh economic regions in the year ending September 2024 at 14.2%. South East Wales had the lowest at 10.7%.

# Proportion of young people not in education, employment or training

Figure 1: Young people not in education, employment or training in Wales, with 95% confidence intervals, year ending September 2010 to September 2024



Description of Figure 1: A line chart showing APS NEET rates for 16 to 18 and 19 to 24 year olds in Wales with 95% confidence intervals. Both age groups NEET rates have decreased overall across the last decade, despite fluctuations in each series during this time period. Since 2020, the confidence intervals are wider for both 16 to 18 year olds and 19 to 24 year olds following the impact of the coronavirus (COVID-19) pandemic on the survey.

Source: Welsh Government analysis of the APS.

The NEET rate for people aged 16 to 18 in Wales was 4.9% in the year ending September 2024, down by 3.3 percentage points over the year. Over the longer term, the rate has decreased by 3.7 percentage points over the last five years and by 3.5 percentage points over the last decade. Please note since 2020 the data presented for people aged 16 to 18 who are NEET have shown particularly high volatility as the sample sizes have dropped. Due to this volatility, short-term changes should be considered alongside longer-term trends where possible.

The NEET rate for people aged 19 to 24 in Wales was 13.2% in the year ending September 2024, down by 3.2 percentage points over the year. Over the longer term, the rate has decreased by 2.2 percentage points over the last five years and by 6.6 percentage points over the last decade.

# Proportion of young people not in education, employment or training, by characteristic

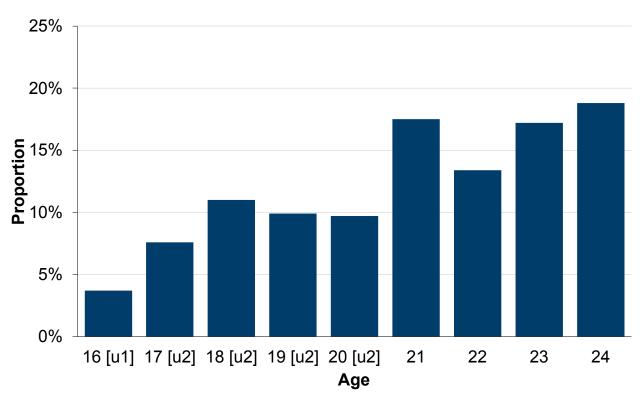
Due to small sample sizes, when looking at sub-groups it has been necessary to use estimates based on the average of three periods. Such estimates should be used to compare groups or regions only.

### Gender

A gender split of the proportion of young people who are NEET is available in the latest SFR release (https://www.gov.wales/participation-young-people-education-and-labour-market-2021-and-2022-provisional) which contains data up to and including the provisional estimates for the 2022 calendar year.

# Age

Figure 2: Young people not in education, employment or training in Wales by age, three-year period ending September 2024



Description of Figure 2: A bar chart showing the proportion of young people who were NEET by each year of age from 16 to 24 years. The proportion of those who are NEET aged between 21 and 24 is higher than those aged between 16 and 20.

Source: Welsh Government analysis of the APS.

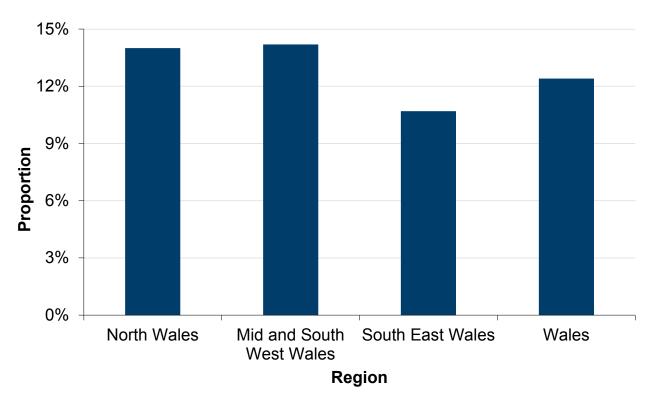
Note [u1]: The data item for those aged 16 is based on between 10 and 24 responses and is categorised as being of low quality.

Note [u2]: The data items for those aged 17, 18, 19 and 20 are based on between 25 and 39 responses and is categorised as being of limited quality.

In the three years to September 2024, the proportion of young people that were NEET in Wales was relatively similar for those aged between 18 and 20, however the rate increased for those aged from 21 to 24. Those aged 16 had the lowest NEET rate at 3.7%, whereas those aged 24 had the highest NEET rate at 18.8%.

# Region

Figure 3: Young people aged 16 to 24 not in education, employment or training by economic regions of Wales, three-year period ending September 2024



Description of Figure 3: A bar chart showing that there are small differences in NEET rates between Welsh economic regions, with the rate being highest in Mid and South West Wales and lowest in South East Wales.

Source: Welsh Government analysis of the APS

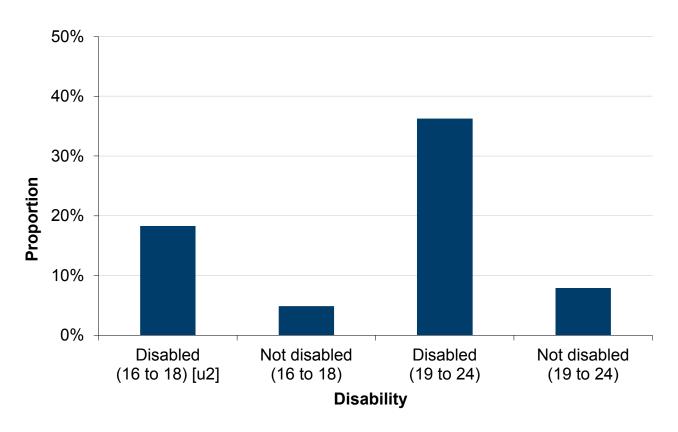
In the three-year period ending September 2024, there were small differences in NEET rates between the Welsh economic regions. The proportion of young

people aged 16 to 24 who were NEET varied from 10.7% in South East Wales to 14.2% in Mid and South West Wales.

# **Disability**

The APS, which is the source of data for this release, captures data using the medical definition of disability used in the Equality Act 2010 ("a physical or mental impairment which has a substantial and long-term impact on a person's ability to carry out normal day to day activities"). For further information please see the disability definition.

Figure 4: Young people not in education, employment or training in Wales by disability, three-year period ending September 2024



Description of Figure 4: A bar chart showing the proportion of people aged 16 to 18 and 19 to 24 who are NEET by disability status. Disabled people are more likely to be NEET than people who are not disabled, with the largest proportion of those who are NEET being disabled people aged 19 to 24.

Source: Welsh Government analysis of the APS

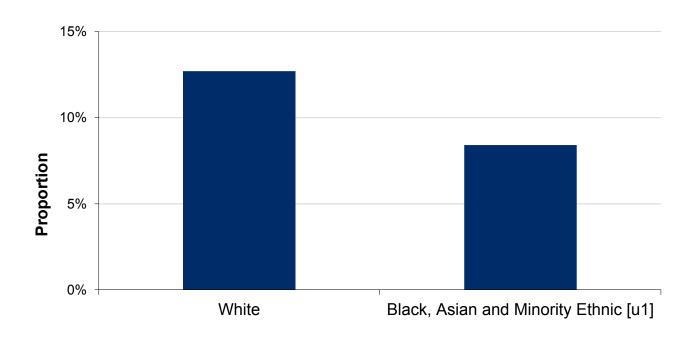
Note [u2]: The data item for those aged 16 to 18 who are disabled is based on between 25 and 39 responses and is categorised as being of limited quality.

Disabled young people are far more likely to be NEET than young people that are not disabled. This difference is even more pronounced for 19 to 24 year olds compared to 16 to 18 year olds. In the three-year period ending September 2024, the proportion of disabled people who are NEET rises from 18.3% at age 16 to 18 to 36.3% at age 19 to 24.

# **Ethnicity**

The survey asks respondents what they consider to be their ethnic origin. The White category includes White – Welsh/English/Scottish/Northern Ireland/British and any other White background including Gypsy and Irish Travellers.

Figure 5: Young people aged 16 to 24 not in education, employment or training in Wales by ethnicity, three-year period ending September 2024



#### **Ethnic group**

Description of Figure 5: A bar chart showing that young White people are more likely to be NEET than young Black, Asian and Minority Ethnic people.

Source: Welsh Government analysis of the APS

Note [u1]: The data item for Black, Asian and Minority Ethnic people is based on between 10 and 24 responses and is categorised as being of low quality.

In the three-year period ending September 2024, young White people were more likely to be NEET than young Black, Asian and Minority Ethnic people. 12.7% of young White people were estimated to be NEET compared to 8.0% of young Black, Asian and Minority ethnic people.

## **Definitions**

# **Education and training**

For APS based estimates: respondents to the APS who are either:

- · currently carrying out an apprenticeship
- · currently on a government employment or training scheme
- · currently working or studying towards any qualifications
- have undertaken any job-related education or training in the previous 4 weeks
- currently enrolled on any full-time or part-time education course excluding leisure classes and are still attending or waiting for term to (re)start

# **Employment**

From the APS respondents are in employment if they are either:

- · employed
- self-employed
- on government employment or training programmes
- an unpaid family worker

# **Disability**

The Welsh Government accepts the social definition of disability, in which it is recognised that barriers in society act to disable people who have impairments or health conditions or who use British Sign Language.

The APS, which is the source of data for this release, captures data using the

medical definition of disability used in the Equality Act 2010 ("a physical or mental impairment which has a substantial and long-term impact on a person's ability to carry out normal day to day activities"). Figures within this release are not comparable to those within releases prior to 2015, which reported those reporting DDA current disability or work-limiting disability.

# Region

The APS has been used to estimate the proportion of young people who are NEET by economic region. However, due to smaller sample sizes for single year estimates for those aged 16 to 18, the estimates have been averaged over three rolling years for 16 to 24 year olds. The regions in use are as follows.

#### **North Wales**

- Isle of Anglesey
- Gwynedd
- Conwy
- Denbighshire
- Flintshire
- Wrexham

#### Mid and south west Wales

- Powys
- Ceredigion
- Pembrokeshire
- Carmarthenshire
- Swansea
- Neath Port Talbot

#### South east Wales

- Bridgend
- · Vale of Glamorgan
- Rhondda Cynon Taf
- Merthyr Tydfil
- Caerphilly
- Blaenau Gwent
- Torfaen
- Monmouthshire
- Newport
- Cardiff

# **Quality information**

This release summarises the statistics available from the APS on young people aged 16 to 24 not in education, employment or training (NEET) in Wales. It is updated quarterly with latest estimates from the APS.

The definitive source for NEET information is the **annual statistical first** release (SFR), Participation of young people in education and the labour **market** (https://www.gov.wales/participation-young-people-education-and-labour-market), which uses a range of data sources to estimate participation.

However, the APS allows us to provide more detailed and timely statistics on young people who are NEET in Wales which are outlined in this release.

APS estimates have become increasingly volatile in recent years and are less statistically robust than the SFR estimates with increasing divergence between the two data sources.

Further information on both this APS series and the Statistical First Release (SFR) series on young people who are NEET, as well as NEET estimates from the Careers Wales pupil destinations survey, is provided in our guide to understanding the different sources of statistics on young people not in education, employment or training (NEET) in Wales (https://www.gov.wales/understanding-different-sources-statistics-young-people-not-education-employment-or-training-neet).

The SFR data will be used to monitor the National Indicator related to 'Percentage of people in education, employment or training' laid under the Wellbeing of Future Generations Act 2015.

#### Relevance

The statistics are used within the Welsh Government to monitor trends in the level and proportion of young people who are NEET.

The Youth Engagement and Progression Framework (https://gov.wales/youth-work-and-engagement) was originally published in 2013 and was refreshed in September 2022. The Framework is a systematic mechanism to identify and respond to young people at risk of becoming NEET, who are NEET and/or who are at risk of being homeless. It focuses on young people aged 11 to 18 and is built of 6 core components:

- 1. Early identification
- 2. Brokerage
- 3. Monitoring progression
- 4. Provision
- 5. Employability and employment opportunities
- 6. Accountability

These statistics are of relevance to Stronger, fairer, greener Wales: a plan for

employability and skills (https://www.gov.wales/stronger-fairer-greener-wales-plan-employability-and-skills). The technical annex for the strategy refers to the national indicator relating to young people in employment, education and training though this is monitored through the SFR series (see also the Well-being of Future Generations Act section below). These statistics are also part of the evidence base for the Young Persons Guarantee (https://www.gov.wales/young-persons-guarantee).

## **Accuracy**

The APS is a household survey carried out by the Office for National Statistics (ONS). The survey seeks information on respondents' personal circumstances, including their labour market status and their education and training activity. The APS combines the boosted samples of the Labour Force Survey (LFS) and provides rolling four quarter data.

As the data come from a survey, the results are sample-based estimates and are therefore subject to differing degrees of sampling variability, i.e. the true value for any measure lies in a differing range about the estimated value. Approximate 95% confidence intervals have been calculated for the APS estimates of the proportion of young people aged 16 to 18 and 19 to 24 who are NEET in Wales and are included in figure 1 and the web tables published alongside this release.

These have been calculated assuming a simple weighted random sample and do not take into account the design of the sample and thus only provide an indication of the confidence interval. Additionally, the adjustment method for apportioning missing values creates an artificial aggregated sample size used in the calculation of confidence intervals. The sampling variability increases as the detail in the data increases and therefore for the 16 to 18 and 19 to 24 age groups, of interest in this bulletin, estimates for sub-groups and regions are based on three period averages.

# Further information about the quality of the Annual Population Survey (ONS) (https://www.ons.gov.uk/employmentandlabourmarket/peopleinwork/employmentandemployeetypes/methodologies/labourforcesurveyuserguidance)

The Office for National Statistics (ONS) recalibrated the weights of APS datasets in 2022 for periods covering the year ending 2020 quarter 1 to the year ending 2022 quarter 4. Further information on this reweighting and its impact is available in an article published by the ONS on the **Impact of reweighting the Labour Force Survey (ONS)** (https://www.ons.gov.uk/employmentandlabourmarket/peopleinwork/employmentandemployeetypes/articles/impactofreweightingonlabourforcesurveykeyindicators/2022).

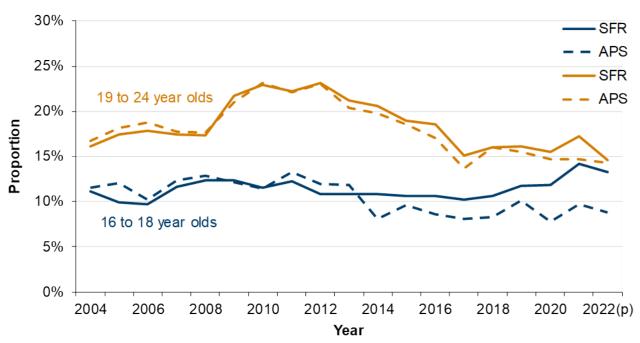
The APS has not yet been reweighted in line with the LFS reweighting in February 2024 to include the latest population estimates. This reweighting of LFS estimates was carried out following a decrease in data quality, APS estimates will continue to be published based on the previous LFS weighting methodology until further notice.

# Accessibility and clarity

This statistical release is pre-announced and then published on the Statistics and Research section of the Welsh Government website. The release is published as an accessible HTML alongside a spreadsheet available in an open data format (ODS). Both the release and the spreadsheet follow accessibility guidelines.

# Comparability and coherence

Figure 6: Young people not in education, employment or training in Wales, 2004 to 2022



Description of Figure 6: A line chart comparing the NEET rates on the SFR basis to the APS basis for both 16 to 18 year olds and 19 to 24 year olds. Both measures show that NEET rates have decreased in 2022 with the SFR showing a higher rate, particularly for 16 to 18 year olds.

Source: Welsh Government analysis of the SFR series and APS series on NEETs

(p): SFR figures for 2022 are provisional.

The method used to define young people who are NEET using the APS is harmonised with an agreed UK methodology of deriving NEET estimates. More

information can be found within the paper published by the ONS: UK Estimate of Young People Not in Education, Employment or Training (///D:/Users/CoxJ/OneDrive%20-%20Welsh%20Government/Profile/Downloads/youngpeoplewhoareneet tcm77-310540%20(1).pdf).

# **Labour Force Survey/Annual Population Survey**

The Department for Education (DfE) also publish an annual brief on young people who are NEET which includes NEET rates estimates based on the quarterly LFS. Additionally from May 2013 the ONS has produced UK estimates of young people who are NEET (https://www.ons.gov.uk/employmentandlabourmarket/peoplenotinwork/unemployment/bulletins/youngpeoplenotineducationemploymentortrainingneet/previousReleases), also based on the quarterly LFS.

The quarterly estimates are not directly comparable with the Welsh APS-only estimates published in this release. A direct comparison for Wales with England and the UK LFS measure is not provided as the sample size for 16 to 18 year olds and 19 to 24 year olds in Wales is not sufficiently large. However, using a similar methodology to that used by the ONS, but using the APS rather than the LFS, we can provide estimates of young people who are NEET across the UK. These estimates are provided in Table 7 of the web tables published alongside this release.

These estimates will differ from the official estimates produced by the DfE and ONS and other relevant departments and should therefore be interpreted with caution. An article explaining the difference between NEET statistics across the UK was published by the ONS (http://www.ons.gov.uk/ons/guide-method/method-quality/specific/labour-market/articles-and-reports/young-people-who-are-neet.pdf), alongside their first publication of UK estimates of young people who are NEET.

# Statement of compliance with the Code of Practice for Statistics

Our statistical practice is regulated by the Office for Statistics Regulation (OSR). OSR sets the standards of trustworthiness, quality and value in the Code of Practice for Statistics that all producers of official statistics should adhere to.

All of our statistics are produced and published in accordance with a number of statements and protocols to enhance trustworthiness, quality and value. These are set out in the Welsh Government's **Statement of Compliance** (https://www.gov.wales/about-statistics-and-research#Statementofcompliance).

These official statistics demonstrate the standards expected around trustworthiness, quality and public value.

You are welcome to contact us directly with any comments about how we meet these standards. Alternatively, you can contact OSR by emailing regulation@statistics.gov.uk

(https://www.gov.walesmailto:regulation@statistics.gov.uk) or via the OSR website.

# Well-being of Future Generations Act (WFG)

The Well-being of Future Generations Act 2015 is about improving the social, economic, environmental and cultural well-being of Wales. The Act puts in place seven well-being goals for Wales. These are for a more equal, prosperous, resilient, healthier and globally responsible Wales, with cohesive communities and a vibrant culture and thriving Welsh language. Under section (10)(1) of the Act, the Welsh Ministers must (a) publish indicators ("national indicators") that must be applied for the purpose of measuring progress towards the achievement of the Well-being goals, and (b) lay a copy of the national indicators before the Senedd Cymru. Under section 10(8) of the Well-being of Future Generations

Act, where the Welsh Ministers revise the national indicators, they must as soon as reasonably practicable (a) publish the indicators as revised and (b) lay a copy of them before the Senedd. These national indicators were laid before the Senedd in 2021. The indicators laid on 14 December 2021 replace the set laid on 16 March 2016.

The SFR data published in the **Participation of young people in education and the labour market release** (https://www.gov.wales/participation-young-people-education-and-labour-market-2021-and-2022-provisional) will be used to monitor the National Indicator and milestone related to:

• (22) Percentage of people in education, employment or training, measured for different age groups.

Information on the indicators, along with narratives for each of the well-being goals and associated technical information is available in the **Wellbeing of Wales report** (https://www.gov.wales/wellbeing-wales).

As a national indicator under the Act they must be referred to in the analyses of local well-being produced by public services boards when they are analysing the state of economic, social, environmental and cultural well-being in their areas.

The Act states national milestones must be set that "...the Welsh Ministers consider would assist in measuring whether progress is being made towards the achievement of the well-being goals." In doing so Welsh Ministers must specify how we know that a national milestone has been achieved and the time by which it is to be achieved.

National milestones are not performance targets for any individual organisation, but are collective measures of success for Wales.

Indicator 22: percentage of people in education, employment or training, measured for different age groups corresponds to a national milestone:

 At least 90% of 16 to 24 year olds will be in education, employment, or training by 2050

Further information on the Well-being of Future Generations (Wales) Act 2015 (https://www.gov.wales/well-being-future-generations-wales-act-2015-guidance).

The statistics included in this release could also provide supporting narrative to the national indicators and be used by public services boards in relation to their local well-being assessments and local well-being plans.

# We want your feedback

We welcome any feedback on any aspect of these statistics which can be provided by email to **LabourMarket.Stats@gov.wales**(https://www.gov.walesmailto:labourmarket.stats@gov.wales)

# **Contact details**

Statistician: Joe Davies

Email: LabourMarket.Stats@gov.wales

(https://www.gov.walesmailto:labourmarket.stats@gov.wales)

Media: 0300 025 8099

SB 6/2025

This document may not be fully accessible.

This document was downloaded from GOV.WALES and may not be the latest version.

For more information refer to our accessibility statement (https://www.gov.wales/accessibility-statement-govwales).
This document was downloaded from GOV.WALES and may not be the latest version.